

Introduction

The Northern Oklahoma College Fact Book is a collection of institutional data put together to provide information to those who make decisions, write grants, or need institutional data for accreditation purposes, and to the general public interested in the Institution. The Fact Book is intended to be a snapshot of the collective institution including data from all three of Northern's campuses. The Fact Book, now in its first year, will be an annual publication that will grow into a longitudinal study of the institution.

The data presented in the Fact Book was obtained either from certified data sources, such as IPEDs, or from campus databases. If the data is collected from a source other than those previously indicated, the source will be reported with the data. Realizing there may be gaps in information, it is requested that Fact Book readers provide feedback so that the future publications may include that information. If any questions arise, please contact the Office of Institutional Research.

Prepared by Kathleen Otto Director Institutional Research and Assessment January 2014

This publication was issued by Northern Oklahoma College President's Office. 300 copies were prepared and printed in January 2014 at a cost of \$733.29.

This institution in compliance with Title VI of the Civil Rights Act of 1964, Executive Order 11246 as amended, Title IX of the Education Amendments of 1972 and other Federal laws and regulations, does not discriminate on the basis of race, color, national origin, sex, age, religion, handicap or status as a veteran in any of its policies, practices or procedures. This includes, but is not limited to, admission, employment, financial aid and educational services.



Table of Contents

About NOC		
	History	5
	Mission, Vision, Core Values	6
	Strategic Plan	7
	Board of Regents	8
	Letter from the President	9
	Administrative Council	10
	Organizational Chart	13
	Accreditations	14
	Honor Societies	13
	Grants	14
	Partnerships	17
	· Advisory Members	17
	· Academic Partners	18
	· Articulation Agreements	18
	· Career Technology Partners	18
	· Foundation Board Members	19
	High-Impact Strategies	21
Academics		
	Contact Information	22
	· Tonkawa Map	23
	· Enid Map	24
	Programs of Study	25
	· Associate in Arts	25
	· Associate in Science	25
	· Associates in Applied Sciences	26
	· Associate in Applied Science-Cooperative Agreement	26
Students		
	Student Profiles	27
	· Gender	27
	· Race/ethnicity	28
	· Age	29
	· Residence	30
	· Housing	31
	Enrollment	31
	· Student Enrollment	31
	· Enrollment in Developmental Courses	32
	· Enrollment in Distance Education	32
	Graduation/Completion	33
	· Degrees Awarded/Retention	33
	· Graduation Rates	33
	· Degrees Awarded	34



	Courses	35
	Tuition & Fees	35
	Financial Aid	36
	Default Rates	36
Faculty/Staff		
	Profiles	37
	Faculty Demographics	37
Finances		
	Core Revenues	39
	Core Expenses	39
Campus Safety		
	Criminal Offenses	40
	Hate Crimes	41
	Arrests	41
	Disciplinary Actions	42
	Fire Statistics	42
Additional Resources		43



About NOC

History of NOC



The history of Northern Oklahoma College began in 1901 when the Honorable James Wilkin realized the need for a college in the Tonkawa, Oklahoma, area. Thus, the sixth Territorial Legislature passed an appropriation bill on March 1, 1901, for the establishment of the University Preparatory School at Tonkawa. The doors opened to 217 students and 7 faculty.

During the first two decades, the school served primarily as a "feeder" institution for the University of Oklahoma and paralleled the university curriculum of music, foreign languages, business, literature, and military science. In addition, the school served as a cultural center for the performing arts, a distinction that continues today with the 2006 dedication of the Kinzer Performing Arts Center.

Of utmost importance was the school's first accreditation by the North Central Association of Colleges and Universities in 1948. Then, with the passage of the Higher Education Code in 1965, the institution received its present name, Northern Oklahoma College, and the three-person Board of Regents was expanded to five members. During the last two decades, Northern has expanded it physical plant, broadened its curriculum, increased its student enrollment, and developed campuses in Enid and Stillwater.

Additionally, Northern is a leader among Oklahoma colleges in technological advances in developing multiple online and interactive television courses that serve students in rural and remote areas who could not otherwise attain a college degree. The educational achievements of this school, and the opportunities it affords for the expansion of knowledge, culture, and training, are manifest in the recognition and support currently and historically given it by area residents and businesses, by state agencies, and by Oklahoma peer institutions.





Mission Statement:

Northern Oklahoma College, the State's oldest community college, is a multi-campus, land-grant institution that provides high quality, accessible, and affordable educational opportunities and services which create life-changing experiences and develop students as effective learners and leaders within their communities in a connected, ever-changing world.

Vision Statement:

Northern Oklahoma College will be recognized as a model institution and leader in academic quality and cultural enrichment, promoting student success, collaborative learning, creative and forward thinking, and community responsiveness.

Core Values:

Personalized Education:

We believe in providing individualized services that lead our students to achieving their academic goals in a welcoming and safe environment.

We believe in providing support to students in and out of the classroom so that they receive a full college experience with diverse opportunities.

Community and Civic Engagement:

We believe that educated citizens are necessary for a healthy, democratic society, and that free and open expression and an appreciation for diversity are cornerstones of higher education.

We believe in economic and environmental sustainability and the importance of enriching the intellectual, artistic, economic, and social resources of our communities.

Continuous Improvement:

We believe in the inherent value of intellectual pursuit for both personal and professional growth, as well as in the need to prepare students for 21st century professions.

We believe that a knowledge-centered institution is vital to a knowledge-based economy, and we measure our success against national models and standards of excellence.



Strategic Plan

- Goal 1A: Enhance the quality of life for students.
 - Strategy 1—Enhance the quality of life for students.
- Goal 1B: Enhance recruitment efforts as well as retention and graduation rates.
 - Strategy 2—Use student engagement survey to guide development of high-impact educational strategies.
 - Strategy 3—Increase online and evening course offerings/assisting underrepresented populations.
 - Strategy 4—Improve academic advisement model.
- Goal 2: Cultivate and maintain partnerships to inform and improve academic decisions, enrich student experiences, and support regional needs.
 - Strategy 5—Cultivate and maintain partnerships to inform and improve academic decisions, enrich student experiences, and support regional needs.
- Goal 3: Upgrade facilities for quality and efficiency to enhance the student experience.
 - Strategy 6—Upgrade facilities for quality and efficiency to enhance the student experience.
- Goal 4: Enhance professional development opportunities and quality working conditions for NOC employees.
 - Strategy 7—Improve new employee orientation.
 - Strategy 8—Enhance faculty development.
 - Strategy 9—Enhance staff development.
 - Strategy 10—Utilize an employee satisfaction survey.
 - Strategy 11—Conduct an annual performance and salary review.
- Goal 5: Diversify and increase revenue streams.
 - Strategy 12—Diversify revenue internally and externally.
 - Strategy 13—Increase grant activities.



Board of Regents



LYNN SMITH (Enid, OK), Chair, is a retired Enid businessman. A 1961 alumnus of Northern Oklahoma College, he received a Bachelor of Science Degree in Journalism and a Master of Science Degree in Journalism from Oklahoma State University. He was formerly Director of Public Relations and Journalism Instructor at Northern Tonkawa and later was Professor of Journalism at Phillips University in Enid. Regent Smith was appointed by Gov. Brad Henry in 2005 to a five-year term as a member of the Northern Oklahoma College Board of Regents. His term expires in June 2015.



JEFFREY T. COWAN (Ponca City, OK), Vice-Chair, is President of RCB Bank, Ponca City. He received a Bachelor of Science degree in Business Administration with emphasis in Economics and Marketing from Pittsburg State University. Regent Cowan was appointed by Gov. Mary Fallin in 2011 to serve an unexpired term ending June 30, 2014.



LINDA J. BROWN (Ponca City, OK), Member, is Chairman of the Board and Chief Executive Officer of Evans & Associates Enterprises, Inc. in Ponca City. Regent Brown attended Northwestern Oklahoma State University. Regent Brown was appointed by Gov. Frank Keating in 2002 to serve an unexpired term ending June 30, 2003, succeeding Bill O'Conner. She was appointed by Gov. Brad Henry in 2003, reappointed in 2008 to her second five-year term and reappointed by Gov. Mary Fallin in 2013 to a third five-year term as a member of the Northern Oklahoma College Board of Regents. Her term expires in June 2018.



REX E. HORNING (Stillwater, OK), Secretary, Stillwater Division President of Stillwater National Bank. He received a Bachelor of Science degree in Business Administration with an emphasis in Economics from Oklahoma State University. Additionally, he graduated from the American Bankers Association Graduate School of Banking from Rutgers University, New Brunswick, New Jersey. Regent Horning was appointed by Gov. Mary Fallin in 2012 to a five-year term as a member of the Northern Oklahoma College Board of Regents. His term expires in June 2017.



KEITH JAMES (Pond Creek, OK), Member, is a real estate broker and owner of JKJ Real Estate and Auction in Enid. He is involved in farming and ranching. Regent James was appointed by Gov. Frank Keating in 1996 and re-appointed by Gov. Keating in 2001 to serve as a member of the Northern Oklahoma College Board of Regents. Regent James received a Bachelor of Science Degree in Agriculture Economics from Oklahoma State University in 1966. His term expires in June 2016.



President of NOC



Our outstanding institution creates opportunities which shape and transform the lives of its nearly 5,000 students. NOC's influence has not gone unnoticed; for two consecutive years the non-profit Aspen Institute in Washington DC has ranked Northern in the top ten percent of community colleges nationally. This year, NOC distinguished itself as the only Oklahoma institution ranked with this honor.

Northern offers access to an affordable, quality education. Our committed faculty and staff members accommodate individual student

needs with a personal touch. Teachers advise individuals to achieve their specific career goals. NOC fosters a warm academic environment described by students as an inviting family atmosphere.

The talent, dedication and passion of our students, faculty, and staff instill our campuses in Tonkawa, Enid and Stillwater with distinct character. NOC offers the place, price, and programming to fit a broad array of life situations. We effectively serve many different types of individuals. Our diverse student body is comprised of young people fresh from high school, as well as those who stepped out of college and feel ready to return to the classroom. We also embrace adults making the brave decision to enter college for the first time—improving life for both themselves and their families.

Our campuses share a common trait: persistence in academic pursuit in a nurturing environment. I take pride in watching all that NOC alumni accomplish as they transition from learners to earners and leaders. Our alumni enter the workforce equipped to immediately impact and help grow our state's economy. The majority of our graduates either go on to complete additional degrees or go right to work in successful careers.

NOC boasts a tradition of excellence made possible by our many partners who know higher education changes lives. I invite you to visit our campuses and become a part of our friendly learning community.

Sincerely, Cheryl Evans, Ed.D. President, Northern Oklahoma College



Administrative Council



Dr. CHERYL EVANS: President Northern Oklahoma College. Dr. Evans received a Bachelor of Arts in Mass Communications at Northwestern. She finished her Master of Arts in Communication at Wichita State University and her Doctorate in Education at Oklahoma State University. Evans is the thirteenth president since NOC was founded in 1901 and the first female NOC president. She Dr. Evans has been serving as president at Northern Oklahoma College since June 1, 2011.



Dr. JUDY COLWELL: Vice President Academic Affairs. Dr. Colwell received an Associate of Science in Business Administration from Northern Oklahoma College in 1973; a Bachelor of Science in Business Education from the University of Central Oklahoma in 1975; a Master of Science in Business Administration from Phillips University in 1984; passed the Certified Public Accountant exam in 1993; and earned her Doctorate in Education at Northcentral University in 2011. Dr. Colwell has been at Northern Oklahoma College since 1990.



LARRY DYE: Associate Vice President Physical Operations. Mr. Dye received an Associate Degree from Northern Oklahoma College in 1967. Mr. Dye has been at Northern Oklahoma College since 1999.



Dr. RICK EDGINGTON, Ed.D.: Vice President Enrollment Management; Registrar. Dr. Edgington received an Associate of Arts degree from Northern Oklahoma College in 1984; a Bachelor of Arts degree in Music Education from Wichita State University in 1986; a Master of Education degree in Music Education from Wichita State University in 1988; and a Doctorate in Education degree in Higher Education Administration from Oklahoma State University in 2005. Dr. Edgington has been at Northern Oklahoma College since 1997.



JEREMY HISE: Athletic Director for Tonkawa and Enid. Mr. Hise has sixteen years of coaching experience at the high school, NAIA and NJCAA level, including eleven years as an associate head baseball coach at Northern. Mr. Hise is a 1998 graduate of Northern Oklahoma College. He also earned a Bachelor of Arts in History Education from the University of Central Oklahoma and a Master of Education from Northwestern Oklahoma State in 2002. Mr. Hise has been at Northern Oklahoma College since 2002.





JASON JOHNSON: Vice President Student Affairs. Mr. Johnson received an Associate of Arts Degree from Northern Oklahoma College in 1994; a Bachelor of Science Degree from the University of Central Oklahoma in 1996; and a Master of Education in Adult Education Management and Administration from Northwestern Oklahoma State University in 2003. Mr. Johnson has been at Northern Oklahoma College since 1997.



BRADLEY JENNINGS: Dean of Student Affairs in Enid. Mr. Jennings earned a Bachelor of Science Degree in Technology Engineering Education from Southwestern Oklahoma State University in 2009; and a Maters of Education Degree in Parks and Recreation Management from Southwestern Oklahoma State University in 2013. Mr. Jennings has been at Northern Oklahoma College since 2014.



MIKE MACHIA: Director, Information Technology. Mr. Machia earned his Associates of Computer Science from the Community College of Vermont in 2001. He has worked in the field of IT support for Federal and State Government agencies since 1992. Mr. Machia has been at Northern Oklahoma College since 2006.



DEBORAH J. QUIREY: Vice President Stillwater Campus. Mrs. Quirey received a Bachelor of Arts Degree from Southwest Texas State University in English and Spanish in 1973 and a Master of Education Degree in Reading from Stephen F. Austin State University in 1976. Mrs. Quirey began teaching part-time at NOC Tonkawa in 1976 and served as a faculty member and division chair before assuming her current position. Mrs. Quirey has been fulltime at Northern Oklahoma College since 1977.



ANITA SIMPSON: Vice President Financial Affairs. Mrs. Simpson received an Associate of Science in Business Administration from Northern Oklahoma College in 1986; a Bachelor of Science in Business Administration from Oklahoma State University in 1988; and passed the Certified Public Accountant exam in August 1999. Mrs. Simpson has been at Northern Oklahoma College since 1994.



SHERI SNYDER: Vice President Development & Community Relations. Mrs. Snyder received an Associate of Arts in Social Science from Northern Oklahoma College in 1991; a Bachelor of Science in Sociology from Oklahoma State University in 1993; and a Master of Education in Adult Education Management and Administration from Northwestern Oklahoma State University in 2003. Mrs. Snyder has been at Northern Oklahoma College since 1993.





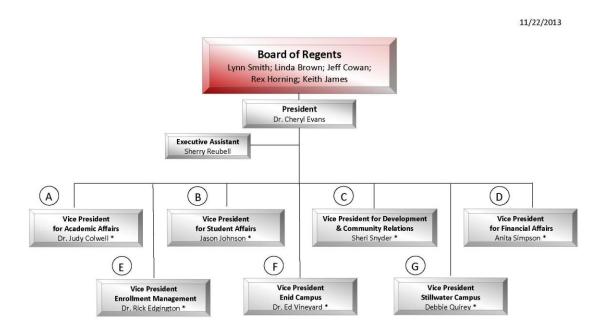
Dr. PAM STINSON, Ph.D.: Associate Vice President Academic Affairs. Dr. Stinson earned a Bachelor of Arts in English Education from Northeastern State University in 1987, a Master of Arts in Communications from Northeastern State University in 1989 and a Doctor of Philosophy in Composition/Rhetoric and Renaissance Literature from Oklahoma State University in 1997. She taught English at Northern from 1996-1999 and 2001-2008, and she served as chair of the Language Arts Division from 2006-2008. Dr. Stinson has been at Northern Oklahoma College since 1996.



Dr. EDWIN R. VINEYARD, Ed.D.: Vice President Enid Campus. Dr. Vineyard received an Associate of Science Degree in Business Administration from Northern Oklahoma College in 1981; a Bachelor of Science Degree in Management and Economics from Oklahoma State University in 1983; a Master of Science Degree in Economics from Oklahoma State University in 1987; and a Doctor of Education Degree in Higher Education Administration from Oklahoma State University in 1989. Dr. Vineyard started teaching part-time at Northern Oklahoma College in 1985. Dr. Vineyard has been fulltime at Northern Oklahoma College since 1989.



Organizational Chart - 2013



http://www.noc.edu/organizational-chart

^{*}This chart reflects Executive council members



Accreditations

Higher Learning Commission -North Central Association of Colleges and Schools

•	Year of Last Comprehensive Evaluation	2007 - 2008
•	Year for Next Comprehensive Evaluation	2017 - 2018

Accreditation Council for Business Schools and Programs

•	Year of Last Comprehensive Evaluation	2007 - 2008
•	Year for Next Comprehensive Evaluation	2017 - 2018

Nursing Accreditation

 Accreditation Commission for Education and Nursing (ACEN) - Formerly known as the National League for Nursing Accrediting Commission

0	Year of Last Comprehensive Evaluation	2006 - 2007
0	Year for Next Comprehensive Evaluation	2013 - 2014

Oklahoma Board of Nursing

0	Year of Last Comprehensive Evaluation	2010 - 2011
0	Year for Next Comprehensive Evaluation	2015 - 2016

Honor Societies

- Kappa Beta Delta (Business)
- Phi Theta Kappa (International Honor Society)
- Delta Psi Omega (Drama)



Grants – 2012

Federal Grants	Expenditures
U.S. Department of Education	•
Office of Postsecondary Education	
Federal Pell Grant Program	\$ 8,592,352
Federal Direct Loan Programs	8,739,094
Federal Supplemental Education Opportunity	132,766
Federal Work Study Program	5,287
Total Student Financial Aid	17,469,499
Office of Postsecondary Education	
Upward Bound	162,343
Gaining Early Awareness and Readiness for Undergraduate Program	49,735
Vocational Education national Centers for Career and	72,920
Technical Education	
Total U.S. Department of Education	17,754,497
U.S. Department of Health and Human Services	
Temporary Assistance for Needy Families (TANF)	300,532
Oklahoma State Regents for Higher Education Child Care Development Block Grant Refugee & Entrant Assistance	162,316
Total U.S. Department of Health and Human Services	462,848
Corporation for National and Community Service AmeriCorps	2,807
· mierre orps	2,007
National Science Foundation	
Education and Human Resources	133,231
Zadamon and Haman Resources	155,251
U.S. Department of Transportation	
Pass-through Oklahoma Department of Agriculture for tree planting	4,775
U.S. Danartment of Homeland Security	
U.S. Department of Homeland Security Pass through Oklahoma Department of Emergency	17 120
Pass-through Oklahoma Department of Emergency Management FEMA-4064-DR-OK	17,120
Total Expenditures of Federal Awards	\$18,375,278
A	, ,



State Grants	Expenditures
Oklahoma Higher Learning Access Program (OHLAP)	\$1,279,648
State Regents Academic Scholarships	5,028
Indian Gaming Management Curriculum	9,094
CSI Grant	9,236
Process Technology Fund	20,112
Oklahoma Tuition Aid Grant Program (OTAG)	495,350
Quality Initiative Grant, Institution for Tribal Leadership	57,502
Teacher Education and Compensation Helps	83,687
Total State Expenditures	\$1,959,657

Foundation Grants	Expenditures
AT&T Classroom Response System	\$12,036
Phillips 66 Grant for Process Technology	7,500
Total Foundation Expenditures	\$19,536



Partnerships

Advisory Board Members

Agriculture	Dale DeWitt, State Representative Braman
	Crumrine Auctioneers
	JKJ Auctioneers
	P&K Equipment
	Silver Top Farms
	State FSA Director, France Tolle
Business	Baskin, Stevens & Freeland
	Charles Machine Works
	First National Bank
	James Rodgers, Attorney
	Ponca City Chamber of Commerce

Digital Media Institute	Duncan Brinsmead Autodesk/Alian,
	Carlos Lovato Digital Resources, Inc.
	Jason Schleifer Freelance Artist
	Vico Sharabani Rhino VJX and Design
	Scott Squires Industrial Light and Magic
	Craig Woods Ag. Comm. Services
	Kevin Hanley Creative Video Works, Inc.
	Piyush Patel PL Studios

RCB Bank

Nursing/Allied Health	Blackwell Integris
	Children's OU
	The Commons and Greenbriar
	Cushing Regional
	Enid PT Professionals Inc.
	Hillcrest Manor
	Integris Bass
	Meadowlake
	Northern Therapy & Rehabilitation Inc.
	Northwest Behavioral
	Northwest Specialty Hospital
	Oklahoma Forensics
	OU Medical
	Ponca City Medical
	Ponca City Nursing and Rehab



Nursing/Allied Health Continued	Red Bud Assisted Living
	St. Mary's Hospital
	Stillwater Medical Center
	West Haven

Process Technology	Air Products
	FRI – Fractionation Research Institutions
	Koch Industries
	NCRA Refining, Kansas
	OG&E
	Oklahoma Municipal Power Authority
	Phillips 66
	Schlumberger
	Tassenderlo Kerley Industries

Academic Partners

- Enid Higher Education Council
- Enid Public Schools University Center
- NOC-NWOSU Bridge Program
- NOC-OSU Gateway Program
- University Center of Ponca City

Articulation Agreements

- Baker University
- Midwestern State University
- NSU
- NWOSU
- OSU
- UCO

Career Technology Partners

- Autry Technology Center Enid
- Chisholm Trail Technology Center Omega
- High Plains Technology Center Woodward
- Meridian Technology Center Stillwater
- Northwest Technology Center Alva and Fairview
- Pioneer Technology Center Ponca City



Foundation Board Members

Executive Committee

- Chairman: Mr. John Martin
- Vice Chairman: Mr. Mike Loftis
- Past Chairman: Mr. Mark Detten
- Chief Executive Officer: Dr. Cheryl Evans
- Executive Director: Mrs. Sheri Snyder
- Treasurer: Mrs. Anita Simpson
- Secretary: Mrs. Misty Fath

Group 1 Trustee (Northern Oklahoma College Regents)

- Regent Rex Horning
- Regent Lynn Smith

Group 2 Trustee (NOC Leadership)

- Dr. Cheryl Evans, NOC President
- Mrs. Sheri Snyder, Executive Director
- Mrs. Anita Simpson, Treasurer
- Ms. Kirby Tickel-Hill, Alumni Director
- Dr. Judy Colwell, Ex-Officio
- Dr. Edwin Vineyard, Ex-Officio
- Mrs. Debbie Quirey, Ex-Officio
- Dr. Rick Edgington, Ex-Officio
- Mr. Jason Johnson, Ex-Officio

Group 3 Trustee (Community Leaders)

- Mr. Jim Rodgers Tonkawa Area
- Mr. Mike Loftis Tonkawa Area
- Mrs. Mary Stallings Enid Area
- Vacant Stillwater Area
- Mr. Mark Detten Tonkawa Area
- Mr. John Martin Enid Area
- Dr. Jesse Mendez Stillwater Area
- Mrs. Carol Diemer Tonkawa Area
- Mr. John Little Enid Area
- Senator Paul Muegge Tonkawa Area
- Mrs. Winnie Oliver Enid Area
- Vacant Stillwater Area



Foundation Board Members Continued

Group 4 Trustee (NOC Staff)

- Mrs. Misty Fath, Admin. Asst. to Executive Director
- Mrs. Rachel Love, Admin. Asst. to Treasurer
- Mrs. Kerry Gray, Institutional Scholarship Coordinator

Honorary Trustee

• Mrs. Mac Bradley



High-Impact Strategies

- NOC's Gear Up Coordinator has been working with 4 high schools— Caney Valley, Guymon, Newkirk, and Woodward—to help prepare more students for college success.
- NOC worked with Enid Public Schools in a partnership to expand collegelevel course offerings taken by juniors and seniors at their new \$6.5 million, 16-classroom, four-laboratory building, designed to house AP courses and concurrent enrollment.
- Remedial Boot Camps were created for the Fall 2013 semester to allow students a period of intensive review during the first week of remedial courses and an opportunity to fast track into a college credit-bearing course.
- A new full-time remedial science instructor was hired for Fall 2013 to coordinate Basic Science curriculum across 3 NOC campuses.
- NOC's VP for Enrollment Management, Dr. Rick Edgington, has worked with peers at the University of Central Oklahoma, Northwestern Oklahoma State University, and Oklahoma State University to identify strategies for reverse transfer. Through a pilot program with UCO, this discussion led to attorneys drafting new language at the federal level rewriting FERPA guidelines. This helped to expedite the process and raise the number of graduates in Oklahoma and to serve as a national model for reverse transfer. To date, 813 students between UCO and OSU have been targeted in reverse transfer initiative.
- All division chairs have been reviewing options for certificates within their discipline, with the aim of identifying areas in which labor market data could support employability at the certificate rather than degree level.
- In addition to regular participation in the state transfer matrix meetings, maintaining strong articulation agreements with partner transfer institutions continues to benefit students through curriculum alignment for ease of transfer.



Academics

Contact Information

Website: www.noc.edu



Tonkawa Campus 1220 East Grand Ave., P.O. Box 310 Tonkawa, Oklahoma 74653-0310 Main Number 580.628.6200 Main Campus Fax 580.628.6209



Enid Campus 100 S. University Ave., P.O. Box 2300 Enid, Oklahoma 73702-2300 Main Number 580.242.6300 Main Campus Fax 580.548.2216



NOC- OSU Gateway Program 1118 W. Hall of Fame, P.O. Box 1869 Stillwater, Oklahoma 74076-1869 Main Number 405.744.2246 Main Campus Fax 405.744.2227

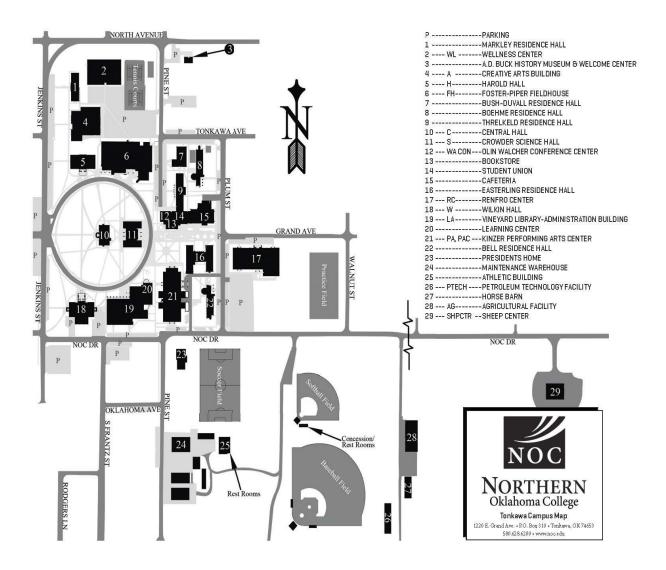
Nursing at Stillwater Fountain Square 1311 South Western Stillwater, Oklahoma 74074 Main Number 405.533.7601 Main Fax 405.533.4038

University Center at Ponca City 2800 North 14th Street Ponca City, Oklahoma 74601 Main Number 580.718.5600



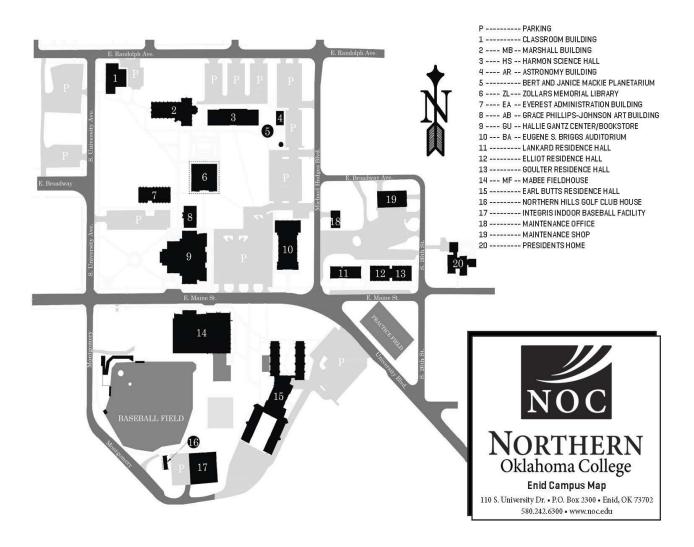
Maps

Tonkawa





Enid





Programs of Study

Associate in Arts

Art

Child Development

Communications-Mass Communications Option

Communications-Photography Option

Communications-Theatre Option

Criminal Justice Administration

Education-Elementary Option

English

English-Creative Writing Option

Enterprise Development-Business Administration Option

Enterprise Development-General Studies Option

Music

Music-Music Business Option

Music-Music Theatre Option

Social Science

Social Science-Behavior Science Option

Associate in Science

Agricultural Sciences

Arts and Sciences-General Studies

Arts and Sciences-International Studies Option

Biological Sciences

Biological Sciences-Pre-Medicine Option

Biological Sciences-Pre-Pharmacy Option

Business Administration

Business Administration-International Business Option

Business Administration-Management Information Systems Option

Computer Science, Pre-Professional

Enterprise Development-Business Administration Option

Enterprise Development-General Studies Option

Health, Physical Education, & Recreation

Health, Physical Education, & Recreation-Athletic Training Option

Mathematics and Physical Science



Mathematics and Physical Science-Astronomy Option

Mathematics and Physical Science-Chemistry/Physics Option

Mathematics and Physical Science-Mathematics Option

Mathematics and Physical Science-Pre-Engineering Option

Nursing, Pre-Professional, Pre-Baccalaureate

Associate in Applied Science

Applied Technology-Military Science Option

Business Management

Business Management-Accounting Area of Emphasis

Business Management-Entrepreneurship Option

Digital Media Animation and Design (DMAD)

Engineering and Industrial Technology-Power Generation Option

Engineering and Industrial Technology-Process Technology Option

Graphic Arts

Nursing-Registered Nurse (RN) Option

Associate in Applied Science-Cooperative Agreement

Electronics Technology

Electronics Technology-Wind Energy Option

Engineering and Industrial Technology-Drafting and Design Option

Engineering and Industrial Technology-Process Tech Option, Automation Tech Area of Emphasis

Graphic Arts

Health Services Technology

Information Technology-Interactive Media Option

Information Technology-Network Engineering Option

Information Technology-Web Development Option

Nursing-Registered Nursing (statewide agreement)

Office Management

Office Management-Medical Assistant Option

Radiography

Respiratory Care

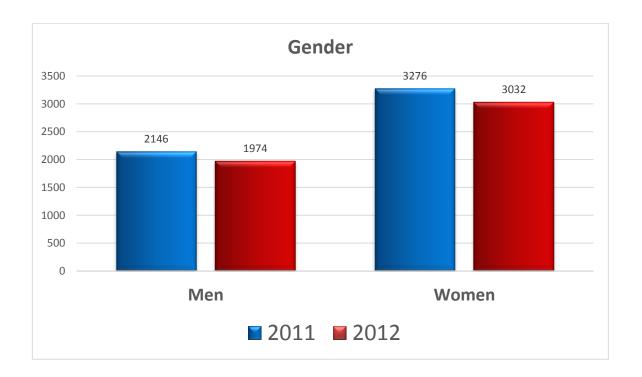
Surgical Technology



Students

Student Profiles Gender

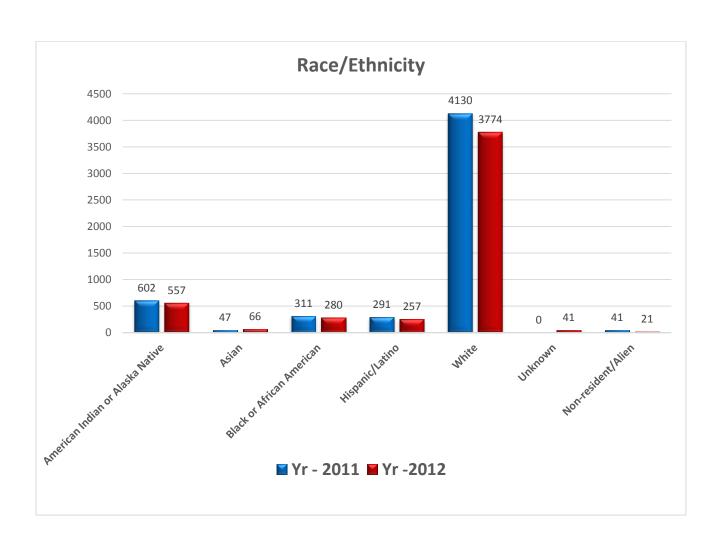
	Yr - 2011	Yr - 2012
Men Full-time	1231	1097
Men Part-time	915	877
Total	2146	1974
Women Full-time	1571	1482
Women Part-time	1705	1550
Total	3276	3032





$\underline{Race/Ethnicity-2012}$

	Yr - 2011	Percent	Yr -2012	Percent
American Indian or Alaska Native	602	11%	557	11%
Asian	47	1%	66	1%
Black or African American	311	6%	280	6%
Hispanic/Latino	291	5%	257	5%
White	4130	76%	3774	75%
Unknown	0	0%	41	1%
Non-resident/Alien	41	1%	31	1%

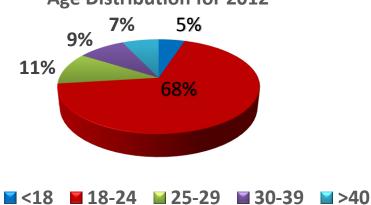


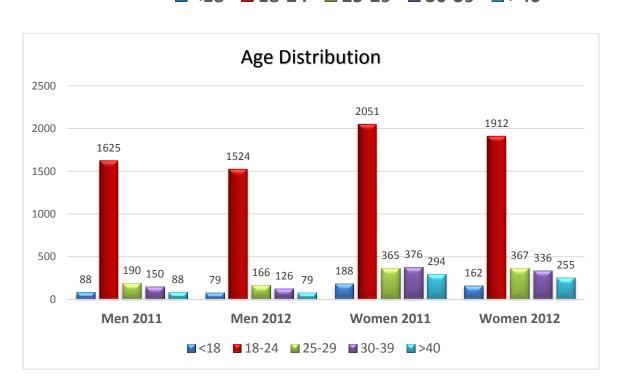


Age

	Men	Men	Women	Women
-	2011	2012	2011	2012
<18	88	79	188	162
18-24	1625	1524	2051	1912
25-29	190	166	365	367
30-39	150	126	376	336
>40	88	79	294	255
Total	2141	1974	3274	3032







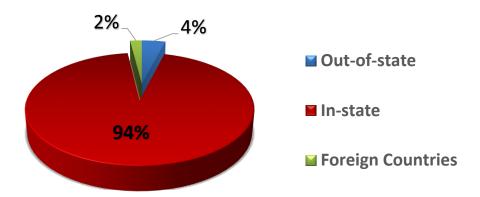


Residence*

	Yr - 2011	Yr - 2012
Arkansas	1	0
California	5	3
Florida	1	1
Georgia	2	1
Illinois	1	1
Indiana	1	3
Iowa	1	0
Kansas	10	5
Kentucky	1	0
Massachusetts	1	0
Michigan	3	0
New Jersey	1	0
New York	1	2
Ohio	1	0
Oklahoma	968	948
Oregon	0	1
South Carolina	0	1
Texas	30	23
Virginia	1	0
Foreign Countries	18	16

^{*} Numbers for first-time students

Residence of First-time students 2012

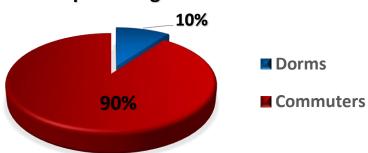




Housing

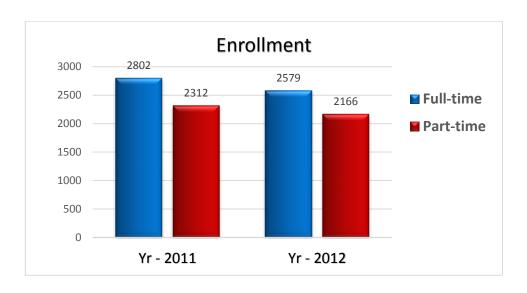
Campus Living	Yr - 2011	Yr - 2012
Men - Enid	84	79
Men - Tonkawa	175	181
Women - Enid	79	58
Women - Tonkawa	167	164
Total	505	482





Enrollment

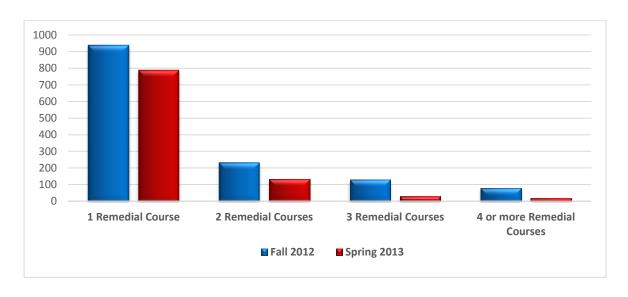
	Yr- 2011	Yr - 2012
Full-time students	2802	2579
Part-time students	2312	2166
Concurrent students	308	261
Total enrollment	5422	5006





Student Enrollment in Developmental Courses

	Fall	% Fall	Spring	% Spring
	2012	2012	2013	2013
1 Remedial Course	938	68%	787	81%
2 Remedial Courses	233	17%	133	14%
3 Remedial Courses	129	9%	30	3%
4 or more Remedial	78	6%	19	2%

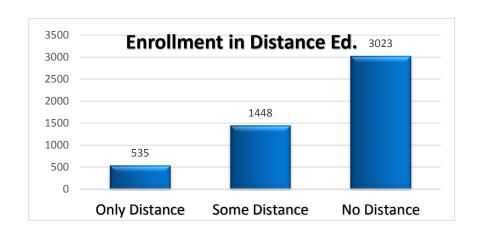


Enrollment in Distance Education*

Yr - 2012

	11 2012	
	# Enrolled	Percentage
Only Distance Education	535	11%
Some Distance Education	1448	29%
No Distance Education	3023	60%

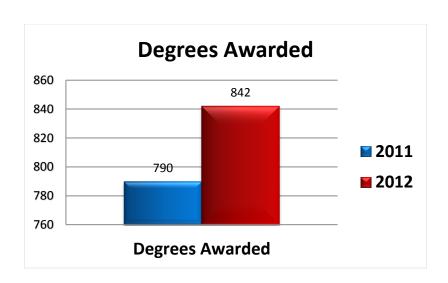
^{*}According to HLC definition of Distance Education





Graduation/Completion Degrees Awarded/Retention

	Yr - 2011	Yr - 2012
Associates Degrees Awarded	790	842
Retention		
• Full-Time	52%	52%
Part-Time	43%	35%



Graduation Rates

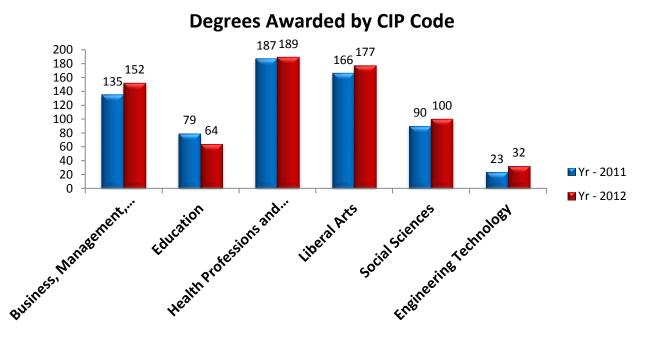
Students who began in Fall 2009	Yr - 2011	Yr - 2012
Overall Graduation Rate	20%	23%
Transfer-out Rate	28%	23%
Graduation Rate for Males	20%	20%
Graduation Rate for Females	20%	25%



Degrees Awarded (CIP Code)*

	Yr - 2011	Yr - 2012
Agriculture	5	11
Biological	5	11
Business, Management, Marketing	135	152
Communications Technologies	10	11
Communication, Journalism	5	9
Computer and Information Sciences	1	4
Education	79	64
Engineering	5	6
Engineering Technology	23	32
Child Care and Support Services	27	24
Management		
Health Professions and Related	187	189
Programs		
Criminal Justice/Police Science	18	22
Liberal Arts – General Studies	166	177
Mathematics	4	2
Physical Science – Chemistry	3	3
Biology Technician	1	1
Social Sciences	90	100
Visual and Performing Arts	26	17

^{*}Multiple degrees in each classification according to CIP (Classification of Instrumental Programs) Code





Courses

# Online and Fast-track Courses	Yr - 2012
Online Course (number of different course)	41
Total Online Sections Offered	110
8 Week Course (number of different course)*	50
Total 8 Week Sections Offered*	87
ITV Course Selection (number of different course)	130
Total ITV Course Sections Offered	196

^{*}Does not include summer courses

Tuition and Fees by Campus (per credit hour)

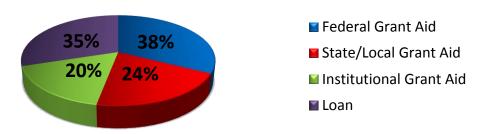
	Yr - 2011		Yr - 2012	
	In - State	Out-of- State	In - State	Out-of- State
Tonkawa				
Tuition	\$61.80	\$192.55	\$65.65	\$205.30
Fees	27.20	27.20	29.20	29.20
Total	89.00	219.75	94.85	234.50
Enid				
Tuition	61.80	192.55	65.65	205.30
Fees	40.20	40.20	42.20	42.20
Total	102.00	232.75	107.85	247.50
NOC/OSU Gateway				
Tuition	61.80	192.55	65.65	205.30
Fees	192.45	302.45	195.90	305.90
Total	254.25	495.00	261.55	511.20
UC – Ponca City				
Tuition	61.80	192.55	65.65	205.30
Fees	40.00	302.45	70.00	70.00
Total	101.80	495.00	135.65	275.30
Concurrent & Ed Centers				
Tuition	61.80	192.55	65.65	205.30
Fees	40.00	302.45	45.00	45.00
Total	101.80	495.00	110.65	250.30
Internet				
Tuition	147.00	277.70	65.65	205.30
Fees	0.00	0.00	90.20	90.20
Total	147.00	277.70	155.85	295.50



Financial Aid

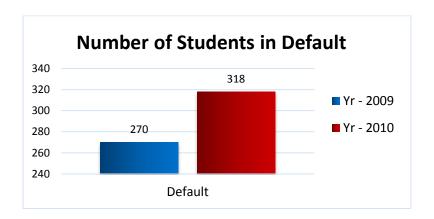
	Yr - 2011		Yr - 2012	
	Distribution of Aid	Avg. Amount Received	Distribution of Aid	Avg. Amount Received
Federal Grant Aid	41%	\$4,586	38%	\$4,649
State/Local Grant Aid	25%	\$1,838	24%	\$1,620
Institutional Grant Aid	21%	\$3,959	20%	\$3,702
Loan	33%	\$5,169	35%	\$5,767

Distribution of Aid 2012



Default Rates

	Yr - 2009	Yr - 2010
Default Rate	25.4%	29.4%
Students in Default	270	318
Students in Repay	1059	1079



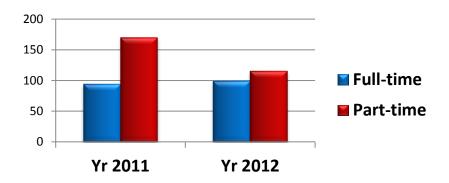


Faculty/Staff

Profiles

	Yr - 2011	Yr - 2012
Full-time Faculty	94	99
Part-time Faculty	170	115
Full-time Administration	40	54
Part-time Administration	0	0
Full-time Staff	86	87
Part-time Staff	140	49
Student-Faculty Ratio	15:1	17:1

Full-time faculty status constitutes 15 hours in the classroom with part-time faculty ranging from 1 to 10 hours in the classroom.

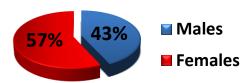


Faculty Demographics

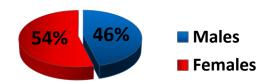
	Full-time	Part-time
	faculty	faculty
Males	43%	46%
Females	57%	54%
American Indian or Alaska Native	1%	2%
Asian	-	-
Black or African American	2%	1%
Hispanic/Latino	1%	3%
White	96%	94%



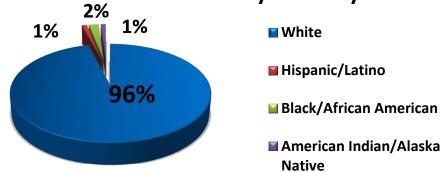
Full-time Faculty



Part-time Faculty



Full-time Faculty Ethnicity





Finances

Core Revenues* - Yr-2012

	Total	Percent
State Appropriations	\$13,572,650	32%
Student Tuition and Fees (net of scholarship allowances)	9,379,668	22%
Federal and State Grants and Contracts	13,237,328	31%
Auxiliary Services	5,433,857	13%
OCIA On-behalf Appropriations	1,108,744	2%
Investment Income	155,277	0%
Other Revenues	118,400	0%
Total Revenue	43,005,924	

Core Expenses*– Yr-2012

	Total	Percent
Compensation	\$18,483,851	46%
Contractual Services	860,692	2%
Supplies and Materials	8,812,796	22%
Depreciation and Amortization	2,881,849	7%
Utilities	1,408,697	3%
Communications	248,073	1%
Financial Aid	6,552,337	16%
Interest Expense	519,307	1%
Other	835,679	2%
Total Expense	40,603,281	

^{*}For Fiscal Year ending on June, 30, 2012

Changes in Net Assets	2,402,643
Net Assets at Beginning of Year	24,517,724
Net Assets at End of Year	26,920,367



Campus Safety and Security*

Criminal Offenses

	Yr - 201	Yr - 2011		12
	Tonkawa	Enid	Tonkawa	Enid
On Campus				
Murder	0	0	0	0
Sex Offenses	0	0	0	0
Robbery	0	0	0	0
Aggravated Assault	0	0	0	0
Burglary	0	0	0	0
Motor Vehicle Theft	0	0	0	0
Arson	0	0	0	0
Simple Assault	0	0	0	0
Larceny-theft	0	0	0	0
Intimidation	0	0	0	0
Destruction/damage/vandalism	0	0	0	0
On-Campus - Student Housing				
Murder	0	0	0	0
Sex Offenses	0	0	0	0
Robbery	0	0	0	0
Aggravated Assault	0	0	0	0
Burglary	0	0	0	0
Motor Vehicle Theft	0	0	0	0
Arson	0	0	0	0
Simple Assault	0	0	0	0
Larceny-theft	0	0	0	0
Intimidation	0	0	0	0
Destruction/damage/vandalism	0	0	0	0



Hate Crimes

	Yr - 20 1	Yr - 2011		12
	Tonkawa	Enid	Tonkawa	Enid
On Campus				
Murder	0	0	0	0
Sex Offenses	0	0	0	0
Robbery	0	0	0	0
Aggravated Assault	0	0	0	0
Burglary	0	0	0	0
Motor Vehicle Theft	0	0	0	0
Arson	0	0	0	0
Simple Assault	0	0	0	0
Larceny-theft	0	0	0	0
Intimidation	0	0	0	0
Destruction/damage/vandalism	0	0	0	0
On-Campus - Student Housing				
Murder	0	0	0	0
Sex Offenses	0	0	0	0
Robbery	0	0	0	0
Aggravated Assault	0	0	0	0
Burglary	0	0	0	0
Motor Vehicle Theft	0	0	0	0
Arson	0	0	0	0
Simple Assault	0	0	0	0
Larceny-theft	0	0	0	0
Intimidation	0	0	0	0
Destruction/damage/vandalism	0	0	0	0

Arrests

	Yr - 2011		Yr - 2012	
	Tonkawa	Enid	Tonkawa	Enid
On Campus				
Weapons: carrying, possessing, etc.	0	0	0	0
Drug Abuse Violations	0	0	1	0
Liquor Law Violations	3	0	2	0
On-Campus - Student Housing				
Weapons: carrying, possessing, etc.	0	0	0	0
Drug Abuse Violations	0	0	1	0
Liquor Law Violations	0	0	0	0



Disciplinary Actions

	Yr - 2011		Yr - 2012	
	Tonkawa	Enid	Tonkawa	Enid
On Campus				
Weapons: carrying, possessing, etc.	0	0	1	0
Drug Abuse Violations	5	0	1	0
Liquor Law Violations	30	22	26	21
On-Campus - Student Housing				
Weapons: carrying, possessing, etc.	0	0	0	0
Drug Abuse Violations	5	0	1	0
Liquor Law Violations	30	22	26	21

Fire Statistics

	Yr - 20 2	Yr - 2011		Yr - 2012	
	Tonkawa	Enid	Tonkawa	Enid	
Fires					
Threlkeld Hall	0	0	0	0	
Bell Hall	0	0	0	0	
Easterling Hall	0	0	0	0	
Boehme Hall	0	0	0	0	
Markley Hall	0	0	0	0	
Bush Hall	0	0	0	0	
Injuries					
Threlkeld Hall	0	0	0	0	
Bell Hall	0	0	0	0	
Easterling Hall	0	0	0	0	
Boehme Hall	0	0	0	0	
Markley Hall	0	0	0	0	
Bush Hall	0	0	0	0	
Deaths					
Threlkeld Hall	0	0	0	0	
Bell Hall	0	0	0	0	
Easterling Hall	0	0	0	0	
Boehme Hall	0	0	0	0	
Markley Hall	0	0	0	0	
Bush Hall	0	0	0	0	

^{*}Information obtained from www.ope.gov/security as submitted in Clery Report by NOC.



Additional Resources

NOC website www.noc.edu

Ponca City website http://goponca.com

Federal Statistics www.fedstats.gov

Oklahoma State Regents for Higher

Education

www.okhighered.org

National Agricultural Statistics Service <u>www.nass.usda.gov</u>

Enid Regional Development Alliance <u>www.growenid.com</u>

American Fact Finder – U.S. Census Bureau http://factfinder2.census.gov

National Center for Educational Statistics http://nces.ed.gov/ipeds/datacenter/

Oklahoma Employment Security

Commission

www.ok.gov

Southern Regional Education Board <u>www.sreb.org</u>

Oklahoma Department of Commerce http://okcommerce.gov

Federal Student Aid http://ifap.ed.gov/DefaultManagement/finalcdrg.html